Final Steps to Success

April 18, 2023



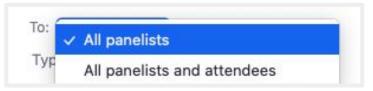
Submit Your Questions!

This is being recorded. The recording will be available on the /trainings page by the end of the day.

If you have questions or comments throughout our training, please write in using your Zoom webinar attendee panel.

Introduce yourself! Name, location, organization.







A&Q

Please input your question

Send Anonymously

Send

Meet the Team



Cianne Maloney

Associate Project Manager



Kaitie Branton

Associate Project Manager

Agenda



- 209Gives Updates & Reminders
 - Your Checklist for Success
 - After 209Gives
 - Next Steps
 - Q&A

209Gives Updates and Reminders



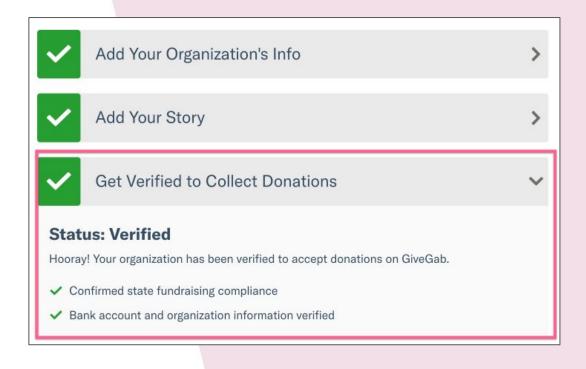
- **209gives.org** | April 18 12 AM 12 AM
- Prizes
- Social Media Feed

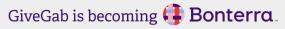
Your Success Checklist

- Ready for Donations?
- The Perfect Profile
- Gamify with Matches & Challenges
- Engage Ambassadors
- Prepare Communications



Are you able to accept donations?





Will you have cash or check gifts?

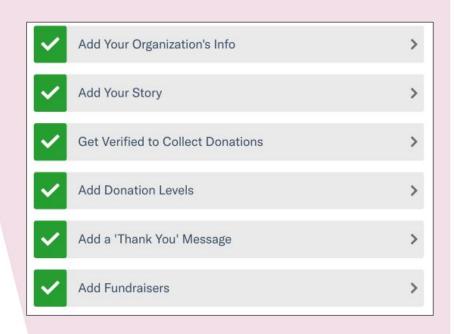
- Add cash and check donations to your
 209Gives totals
- See "Donation Tools" on your admin dashboard below your checklist
- Attribute to a support area or fundraiser
- Receipts can be sent to donors when an email address is included



Is your profile complete?

Have you:

- Added your logo and a cover photo?
- Shared an authentic story?
- Set goals?
- Included clear calls to action?
- Featured visual content?
- Highlighted donation levels?
- Invited your fundraisers?

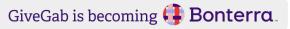


Have you secured a matching gift?



Why?

- Organizations who set up a Match or Challenge for 209Gives raised on average **8x** more
- Strategize
 - Set up your match in a way that draws donor attention
 - Credit the sponsors to cross-promote
- There's still plenty of time to start this year!
- First time? Keep it simple.
- **Pro Tip:** Watch the Matches & Challenges training



Your Matching To-Do List

- Identify sponsors to ask
- Secure commitment
- Add Matches and Challenges your 209Gives profile
- ✓ Verify your match setup with GiveGab support
- Curate communications to highlight your match

Do you have fundraisers?

- Expand your organization's reach by asking individuals to share your page
- Go one step further: Ask them host their very own fundraising page (Peer-to-Peer)
- Anyone can be an ambassador or a fundraiser
- Pro Tip: Watch the Peer-to-Peer Fundraiser training video





Do you have a communications plan?

- Plan your online communications ahead of the day
 - o How many posts and when?
 - What will your content look like? Examples below:
 - Announcement/Save the Date
 - Campaign Countdown
- No need to start from scratch! Customize the templates available in your 209Gives Nonprofit Toolkit



How will you communicate?



- Utilize multiple online channels
 - Social Media
 - Email and direct mail
 communications
- C.O.P.E. Create Once, Post Everywhere!
- Curate authentic visual content
- Pro Tip: Create QR codes for your profile

Non-Profit Spotlight

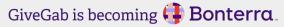


Pat Tirone


Delta Sculling Center



Post-209Gives Success

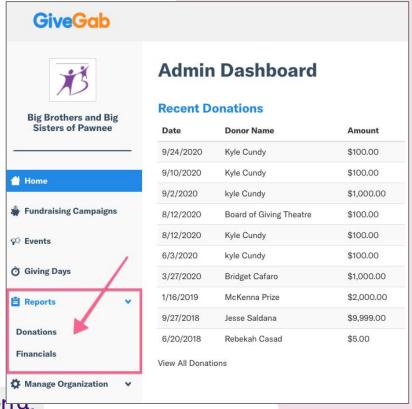


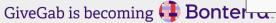
How will you get your donations?



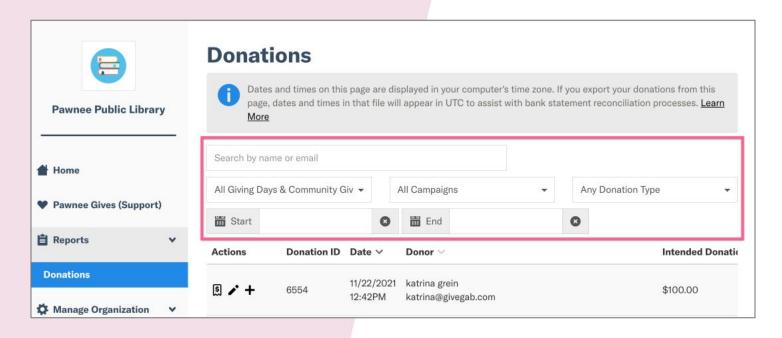
- Donations will be deposited on a rolling basis 5-7 business days after a gift is made
- Deposits will appear on your account from "Stripe"
- Reference your **new** Financials report to reconcile deposits!

Finding Your Donor Data

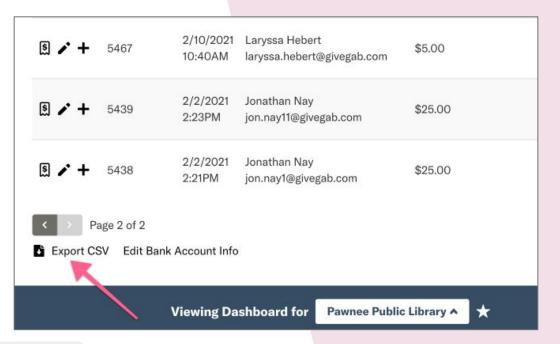




Filtering Your Data



Exporting Your Donor Data





How will you thank your donors?

- Pre-schedule general messaging to all supporters
 - Social media posts and overall success update
 - Thank You email to your organization's email list
- Follow up with individual donors
 - Access their contact information in your GiveGab Dashboard,
 keep an eye out for anonymity!
- Highlight impact of donor-funded projects with updates
 - What did these donors do for your organization as a result?
 - This outreach can happen a few weeks after



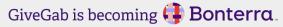


'Thank You' Resources

- Customizable Email Templates and Guides for stewardship
- Sample Social Media Posts and Best Practices
- 209Gives Downloadable Graphics
- Resources for Board Members and P2P
 Fundraisers
- Blog Articles and How-To Videos from GiveGab



Next Steps



Key Takeaways

- Make sure your profile reflects your story and your organization's voice
- Use authentic, visual content
- Work with your top supporters to be ambassadors or fundraisers
- Secure potential matches
- Develop a stewardship plan for your donors

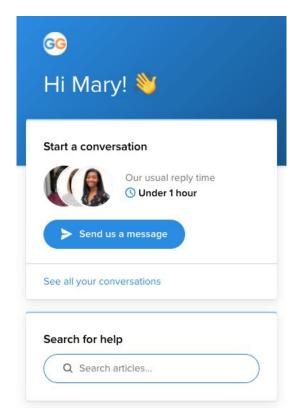
Final Checklist

- Complete your profile ASAP
- Ensure you are verified to collect donations in GiveGab
- Keep an eye out for important emails!
- Follow 209Gives on Social Media and use
 #209Gives Hashtag
- Watch on-demand training course videos
- Check out the Nonprofit Toolkit



How We Support You

- Visit Our Help Center
 - o support.givegab.com
- Check Out Our Blog
 - givegab.com/blog
- Send us an Email
 - <u>CustomerSuccess@givegab.com</u>
- Chat with GiveGab's Customer Success
 Team



Chat with GiveGab's Customer Success Team whenever you have questions or need a hand! Just look for the little blue chat bubble.

Questions?



April 18, 2023