Final Steps to Success

November 28, 2023





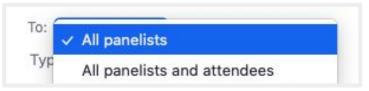
Submit Your Questions!

This is being recorded. The recording will be available on the /trainings page by 5pm on October 5th.

If you have questions or comments throughout our training, please write in using your Zoom webinar attendee panel.

Introduce yourself! Name, location, organization.







A&Q

Please input your question

Send Anonymously

Send

Agenda



- The Big Give Updates & Reminders
 - Your Checklist for Success
 - After The Big Give
 - Support
 - Q&A

The Big Give Updates and Reminders



- www.biggiveknox.org
- November 28 (12AM-12AM)
- Donations open early November
 21 (12AM ET) and close on
 December 4 (11:59PM ET)
- Prizes more to come
- Social Media Feed
 - #BigGiveKnox



If this is your first time participating in the Big Give Knoxville, please feel free to reach out to United Way of Greater Knoxville at marketing@unitedwayknox.org for assistance with the registration process.

Lily Hubbs is your United Way representative and you can also reach out to her at hubbsl@unitedwayknox.org.

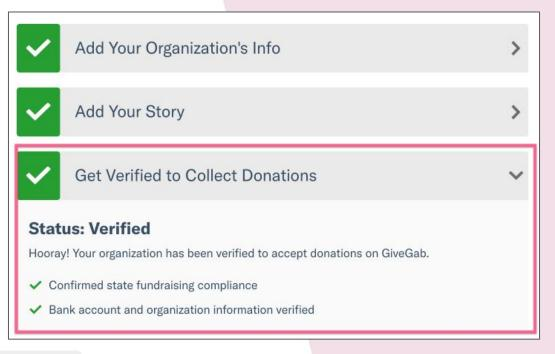
Additionally, we have a lot of great resources to help you learn how to register located in the Nonprofit Toolkit on biggiveknox.org.

Your Success Checklist

- Ready for Donations?
- The Perfect Profile
- Gamify with Matches & Challenges
- Engage Ambassadors
- Prepare Communications



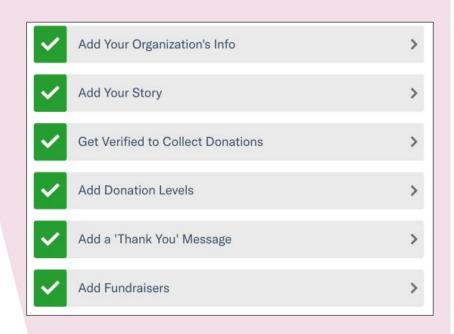
Are you able to accept donations?



Is your profile complete?

Have you:

- Added your logo and a cover photo?
- Shared an authentic story?
- Set goals?
- Included clear calls to action?
- Featured visual content?
- Highlighted donation levels?
- Invited your fundraisers?

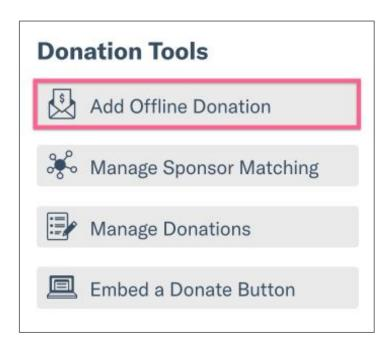


Is your profile complete?



Will you have cash or check gifts?

- You have the ability to upload offline donations during donation window from November 21 - December 4
- Add cash and check donations to your
 Big Give totals
- See "Donation Tools" on your admin dashboard below your checklist
- Attribute to a support area or fundraiser
- Receipts can be sent to donors when an email address is included

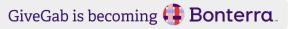


Have you secured a matching gift?



Why?

- Organizations who set up a Match or Challenge raise more
- Strategize
 - Set up your match in a way that draws donor attention
 - o Credit the sponsors to cross-promote
- There's still plenty of time to start this year!
- First time? Keep it simple.
- **Pro Tip:** Watch the Matches & Challenges training



Your Matching To-Do List

- ✓ Identify sponsors to ask
- Secure commitment
- Add Matches and/or Challenges your Big Give Knox profile
- ✓ Verify your match setup with GiveGab support
- Curate communications to highlight your match

Do you have fundraisers?

- Expand your organization's reach by asking individuals to share your page
- Go one step further: Ask them to host their very own fundraising page
- Anyone can be an ambassador or a fundraiser
- Pro Tip: Watch the Peer-to-Peer Fundraiser training video




Setting Up Your Fundraisers For Success

- Set up a quick info session for your Peer-to-Peer Fundraisers
- Walk them through the Big Give Knoxville Fundraiser Guide
- Communicate your organization's goals
- Create a simple, suggested timeline for communications
- Provide them with the links they need to share out we have tons of templated materials for fundraisers to share!
- Walk P2P Fundraisers through creating their profile



Do you have a communications plan?

- Plan your online communications ahead of the day
 - o How many posts and when?
 - What will your content look like? Examples below:
 - Announcement/Save the Date
 - Campaign Countdown
- No need to start from scratch! Customize the templates available in your Big Give Knox Nonprofit Toolkit available on biggiveknox.org.



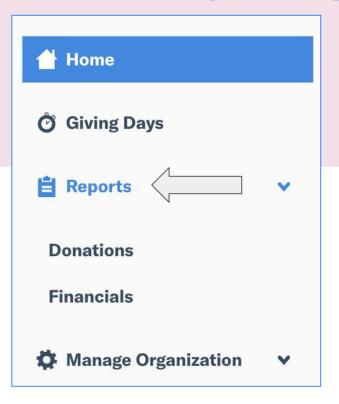
How will you communicate?



- Utilize multiple online channels
 - Social Media
 - Email and direct mail
 communications
- C.O.P.E. Create Once, Post Everywhere!
- Curate authentic visual content
- Pro Tip: Create QR codes for your profile

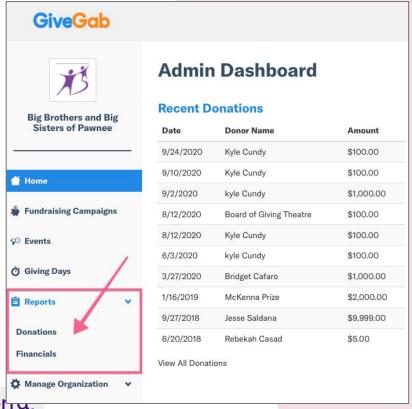
Post-Giving Day Success

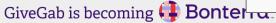
How will you get your donations?



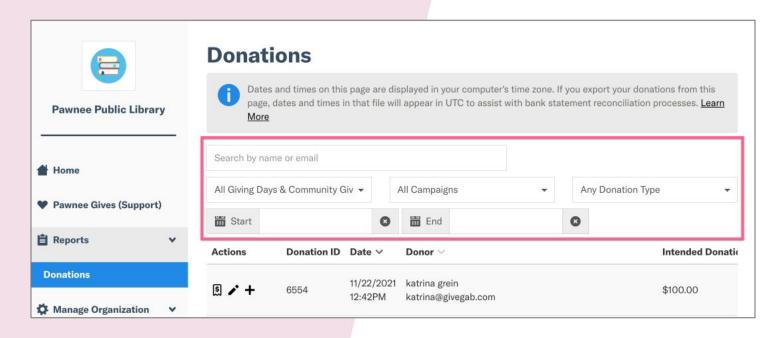
- Donations will be deposited on a rolling basis 5-7 business days after a gift is made
- Deposits will appear on your account from "Stripe"
- Reference your **new** Financials report to reconcile deposits!

Finding Your Donor Data

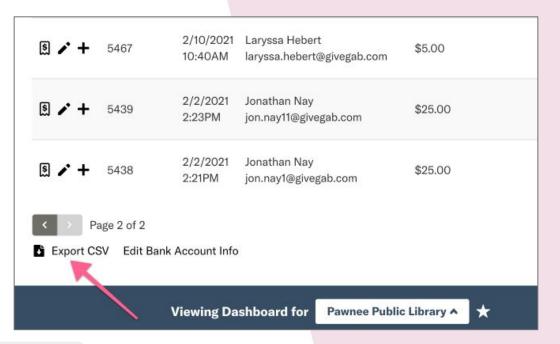




Filtering Your Data




Exporting Your Donor Data





How will you thank your donors?

- Start during and right after the day!
- Treat your donors like your heroes
- Talk about how their gift had a tangible impact and what you were able to achieve as a result
- Review your donor data, compare it to previous years
- Watch the available training on Donor Stewardship available in the Trainings tab on biggiveknox.org





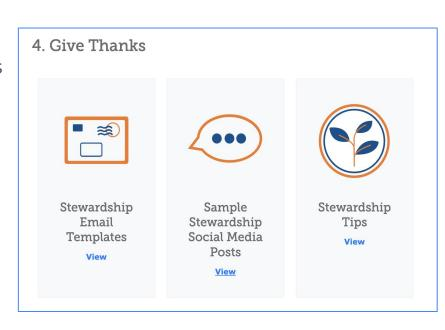
How will you thank your donors?

- Pre-schedule general messaging to all supporters
 - Social media posts and overall success update
 - Thank You email to your organization's email list
- Follow up with individual donors
 - Access their contact information in your GiveGab Dashboard, keep an eye out for anonymity!
- Highlight impact of donor-funded projects with updates
 - What did these donors do for your organization as a result?
 - This outreach can happen a few weeks after



'Thank You' Resources

- Go to the Nonprofit Toolkit on biggiveknox.org
- Customizable Email Templates and Guides for stewardship
- Sample Social Media Posts and Best Practices
- Big Give Knox Downloadable Graphics
- Resources for Board Members and P2P Fundraisers
- Blog Articles and How-To Videos from GiveGab



Key Takeaways

- Make sure your profile reflects your story and your organization's voice
- Use authentic, visual content
- Work with your top supporters to be fundraisers
- Secure sponsored matches
- Develop a stewardship plan for your donors

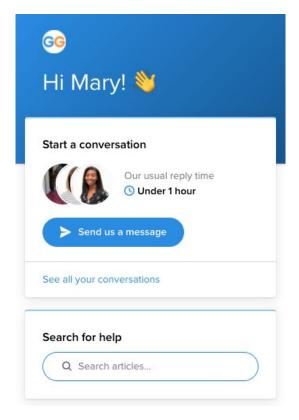
Final Checklist

- Complete your profile by November 21st when early donations open
- Ensure you are verified to collect donations in GiveGab as soon as possible
- Keep an eye out for important emails!
- Follow United Way of Greater Knoxville on Social
 Media and use #BigGiveKnox Hashtag
- Watch on-demand training course videos
- Check out the Nonprofit Toolkit



How We Support You

- Visit Our Help Center
 - o support.givegab.com
- Check Out Our Blog
 - givegab.com/blog
- Send us an Email
 - CustomerSuccess@givegab.com
- Chat with GiveGab's Customer Success
 Team



Chat with GiveGab's Customer Success Team whenever you have questions or need a hand! Just look for the little blue chat bubble.

Questions?



November 28, 2023

